

Massage Motor **VM01**

VM01 massage motor is an optional accessory for bed application to go with MOTECK control unit, such as double motor TW61-RMS. There are two types of fixtures available for customers to choose, which makes it able to be fixed on different frame design easily.



Features and Options

Main application: Furniture

Standard features:

• Input voltage: 24V DC

• Max. current: 0.5A @ 24V DC

• Motor speed: 1500rpm

• Duty cycle: 10%, 30 min. max.

• Lifetime: 600 hours

• Color: Black

• Overheat protection with PTC thermistor

• Cable length: 2000mm straight

• Certified: CE Marking, EMC Directive 2014/30/EU

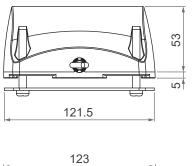
Options:

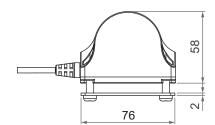
• Fixture for board type / Fixture for slat type

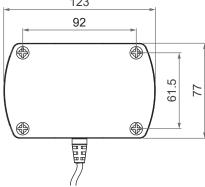
1

Dimensions

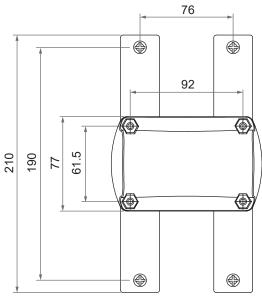
With fixture for board type

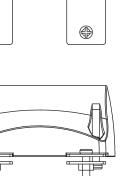


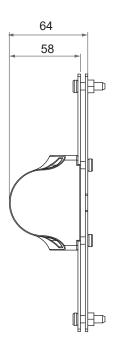


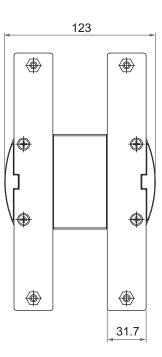


With fixture for slat type









Unit: mm

Compatibility

Prouduct	Model	Compatible requirement
Double motor	TW61-RMS	With Moteck A2-type DIN 41529 plug (Fig. 1)

Cable plug



Fig. 1 A2-type plug

Certifications

VM01 massage motor is compliant with the following regulations, in terms of the essential conformity requirements of EMC Directive of 2014/30/EU.

Emission	Immunity
EN 55014-1:2017+A11:2020 BS EN 55014-1:2017+A11:2020 CISPR 14-1:2016-COR1:2016	EN 55014-2:2025 BS EN 55014-2:2015 CISPR 14-2:2015 Catagory IV

Ordering Key

