

Actuator MD52

MD52 features its stainless extension tube, suitable to work in the harsh condition against dust and rain.



Feature

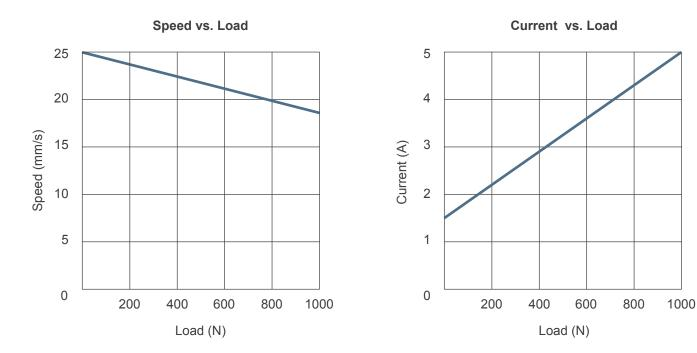
- Main applications: Industrial equipment
- Input voltage: 24V DC
- Max. load: 1000N (push / pull)
- Max. speed at no load: 25 mm/sec
- Max. speed at full load: 18.5 mm/sec @ 1000N
- Stroke: 100 ~ 300 mm
- Noise Level: ≦70dB
- IP Protection level: IP66 / IP69K
- Color: Black
- Preset limit switch
- Stainless steel front connector and extension tube
- Duty cycle: 10%, max. 2 min. continuous operation in 20 min.
- Ambient operation temperature: -20°C ~ +40°C
- Certified: CE Marking, EMC Directive 2014/30/EU

Option

- Bellow protection, available with 100 mm stroke only
- Analog positioning feedback with Potentiometer (POT)

Performance Data

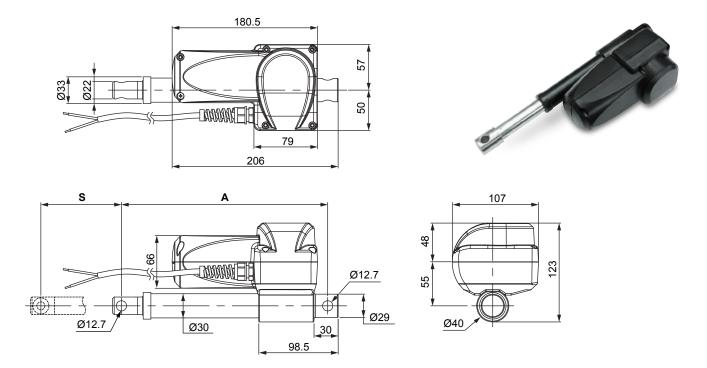
Model No.	Push / Pull	Typical Speed (mm/s)		Typical Current (A) @ 24V	
	Max. (N)	No load	Full load	No load	Full load
MD52-24- M6 -XXX.XXX-X-X-X	1000	25.0	18.5	1.5	5.0



Dimensions

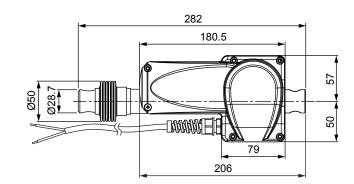
Standard

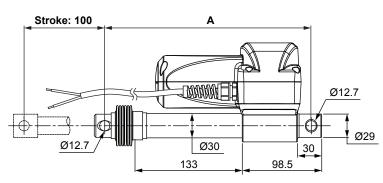
Retracted length (A) \geq S + 156 mm (±2mm) Available stroke (S) range = 100 \sim 300 mm



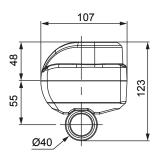
With bellow protection

Retracted length (A) \ge S + 156 mm (±2mm) Available stroke (S) range = 100 mm







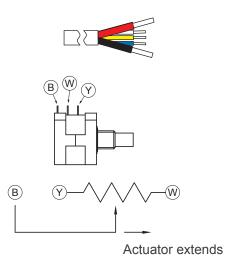


Wiring

Standard

Power		
Red	Black	
M+	M-	

With potentiometer (POT) The resistance between blue and yellow wires increased when the actuator extends, and decreased when it retracts.



Power		Signal		
Red	Black	White	Yellow	Blue
M+	M-	VCC	GND	Data

Resistance (±100Ω)
1764
2645
3527
4409
5291

Remarks:

Connect Red (M+) to '+' & Black (M-) to '-' of DC power, the actuator will extend.

Ordering Key

	MD52 - 24 - M6 - 256 . 356 - P 0 0
Input voltage	24: 24V DC
Motor and Spindle type	M6 (Refer to Performance Data)
Retracted length	XXX (Refer to Dimensions)
Extended length	XXX (Refer to Dimensions)
Positioning feedback	0 : None P : Potentiometer (10KΩ/10turns)
Reserved	0 : No meaning
Option	0: None 1: Bellow protection



Terms of Use The user is responsible for application suitability of Moteck products. As ongoing improvement process continues, products listed on the Moteck website are subject to change without prior notice. Moteck reserves the right to terminate the sales or remove any product displayed on the website, or listed in its catalogues.